30" Gas Slide-in Range

Benchmark® Series - Stainless Steel HGIP054UC





HGIP054UC Stainless Steel

The full-depth gas slide-in range fits into any freestanding range cutout, and offers a powerful dual-stacked burner.

Features & Benefits

The Bosch slide-in range fits in any freestanding range cutout.

Powerful 20,000 BTU dual-stacked center burner designed for faster boiling and low simmer.

Dampened hinges softly and quietly guide the QuietClose® door shut.

A full-extension telescopic rack offers safe access to the oven cavity.

The warming drawer keeps everything you cook warm and ready to serve.

| General Properties | |
|--|--|
| Cooking modes | Bake, Variable Broil (hi & low), Roast, Warm, Proof Dough, Convection Bake, Convection Roast, Convection Conversion, Pizza, Temperature Probe, Sabbath |
| Cleaning type | Self clean |
| Type of grate | Cast iron |
| Knob material | Metal |
| Interior light | 2 |
| Kitchen timer | Yes |
| Drawer type | Warming drawer |
| Sealed burners | Yes |
| Oven Performance | |
| Bake / broil burner power BTU | 18,000 / 12,500 BTU |
| Convection element watts (W) | N/A |
| Burner Performance | |
| Total cooktop burners | 5 |
| Total cooktop (NG / LP) BTU | 55,000 / 48,500 |
| Power of front left burner (NG / LP) BTU | 10,000 / 8,000 |
| Power of back left burner (NG / LP) BTU | 5,000 / 5,000 |
| Power of center burner (NG / LP) BTU | 20,000 / 17,000 |
| Power of back right burner (NG / LP) BTU | 5,000 / 5,000 |
| Power of front right burner (NG / LP) BTU | 15,000 / 13,500 |
| Technical Details | |
| Circuit breaker (A) | 15 A |
| Volts (V) | 120 V |
| | |

| Technical Details (continued) | |
|---|-------------------------------------|
| Frequency (Hz) | 60 Hz |
| Plug type | US 3-prong |
| Cord length (in.) | 78" |
| Energy source | Gas |
| Gas type | Natural gas 15 mbar (USA) |
| Alternative gas type | LP 27, 5 mbar (USA) |
| Dimensions & Weight | |
| Overall appliance dimensions (HxWxD)(in.) | 36 1/2"-37" x 31 1/2" x 29 3/16" |
| Required cutout size (HxWxD)(in.) | 35 1/2"-37" x 30" x 25 1/4" |
| Adjustable range height (in.) | 1 1/2" |
| Oven cavity size (cu. ft.) | 4.8 |
| Overall oven interior dimensions (HxWxD)(in.) | 17 13/16" x 24 1/8" x 18" |
| Usable oven interior dimensions (HxWxD)(in.) | 11 1/2" x 23 1/4" x 15 1/4" |
| Net weight (lbs) | 243 lbs |

Accessories-Included

Use and care manual, installation guide, temperature probe, LP conversion kit, 2 standard racks, 1 telescopic rack

Accessories-Optional





Accessories: To purchase Bosch accessories, cleaners & parts please visit www.bosch-home.com/us/store or call 1-800-944-2904 (Mon to Fri 5 am to 6 pm PST, Sat 6 am to 3 pm PST).

Notes: All height, width and depth dimensions are shown in inches. BSH reserves the absolute and unrestricted right to change product materials and specifications, at any time, without notice. Consult the product's installation instructions for final dimensional data and other details prior to making cutout.

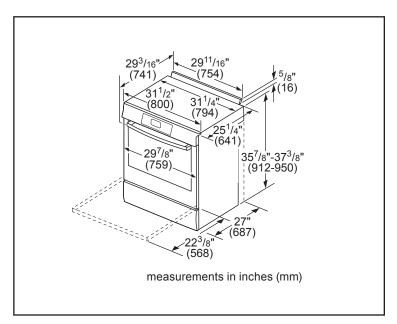
Warranties: Please see Use & Care manual or Bosch website for statement of limited warranty.

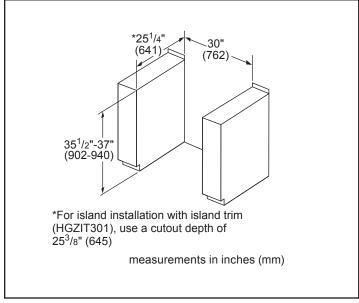
30" Gas Slide-in Range

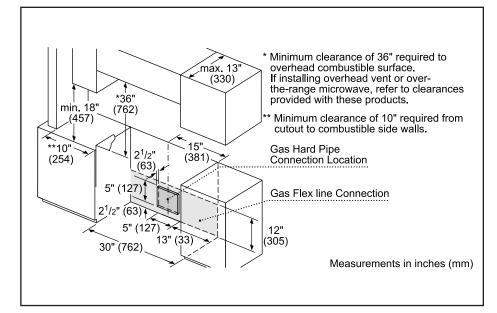
Benchmark® Series - Stainless Steel HGIP054UC

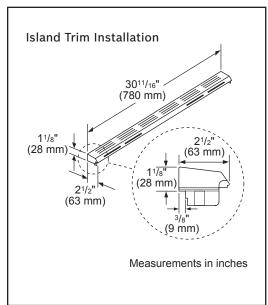


Installation Details









Accessories: To purchase Bosch accessories, cleaners & parts please visit www.bosch-home.com/us/store or call 1-800-944-2904 (Mon to Fri 5 am to 6 pm PST, Sat 6 am to 3 pm PST).

Notes: All height, width and depth dimensions are shown in inches. BSH reserves the absolute and unrestricted right to change product materials and specifications, at any time, without notice. Consult the product's installation instructions for final dimensional data and other details prior to making cutout.

Warranties: Please see Use & Care manual or Bosch website for statement of limited warranty.